Wheatley Club Wheatley, AR 72392

\$60,000 1.510± Acres St. Francis County









Wheatley Club Wheatley, AR / St. Francis County

SUMMARY

City, State Zip

Wheatley, AR 72392

County

St. Francis County

Туре

Residential Property

Latitude / Longitude

34.911089 / -91.110916

Dwelling Square Feet 1090

Bedrooms / Bathrooms

2/1

Acreage


1.510

Price

\$60,000









PROPERTY DESCRIPTION

This house and shop would make for the perfect duck club, investment property, or small town residence. Store your boats, hunting gear, or other toys in the nearly 5,000 square foot shop with a concrete slab, recoated roof last year, and electric (commercial meter). The house is 1090 square foot consisting of 2 bedrooms and 1 bath. Stove, Fridge, Washer, Dryer, and Window AC units will convey with the property. The house is on city water and sewer. Tenant has recently moved out so property is currently vacant and ready for a new owner. Seller never occupied property ,so no seller property disclosure is available. Between farming, hunting, solar farm(currently under construction, just south of property) there are several opportunities for an investor to rent.



Wheatley Club Wheatley, AR / St. Francis County





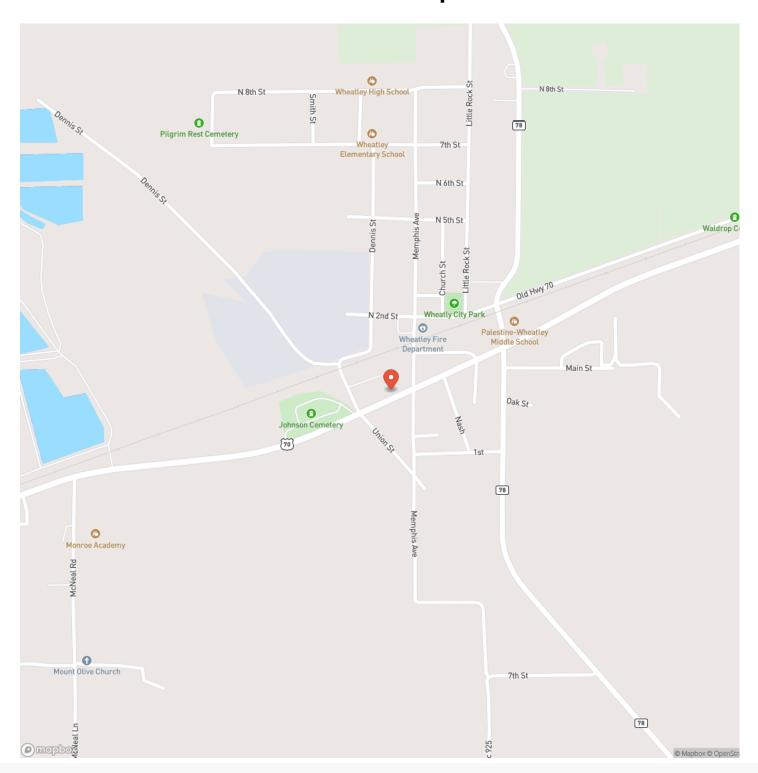






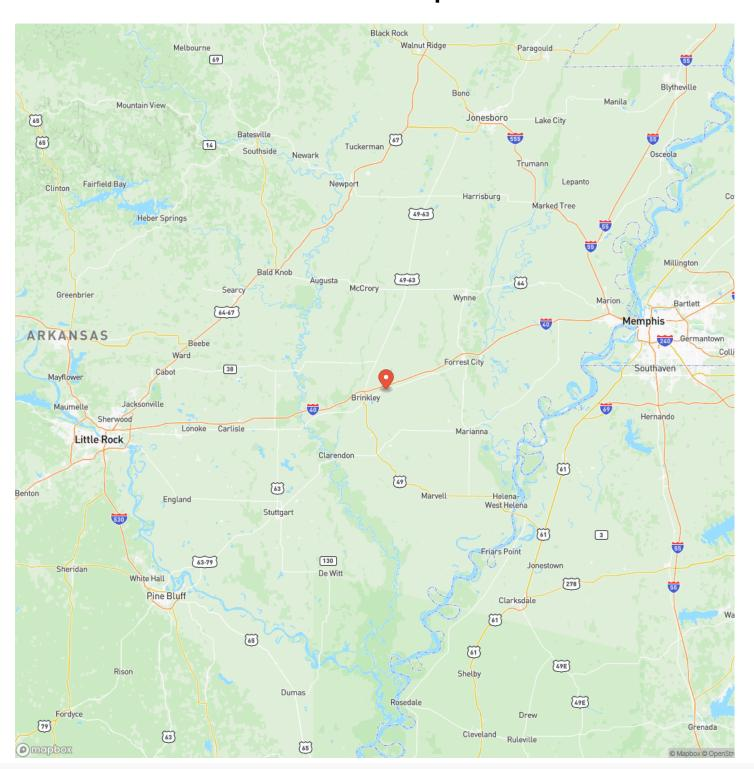


Locator Map



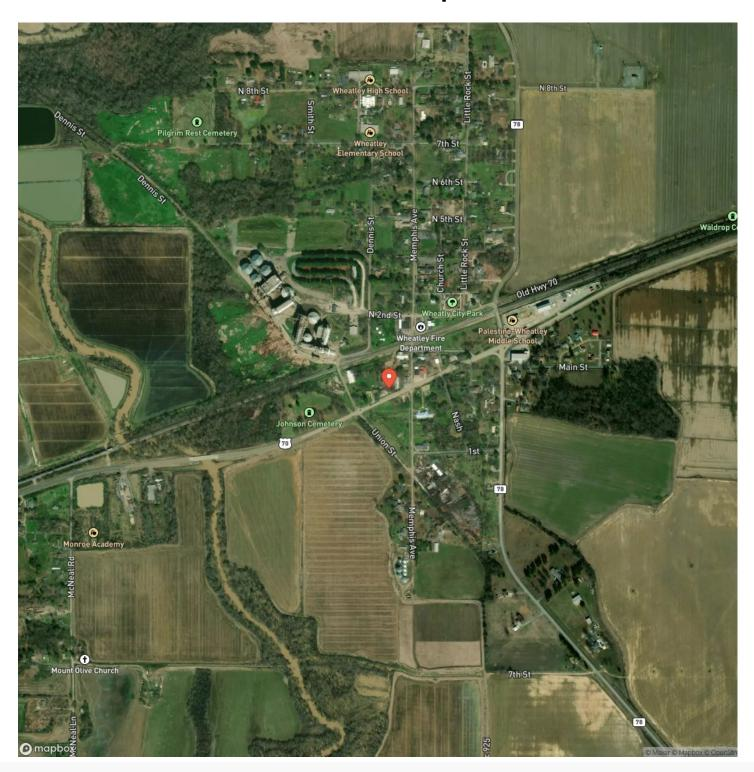


Locator Map





Satellite Map





Wheatley Club Wheatley, AR / St. Francis County

LISTING REPRESENTATIVE For more information contact:



NIOTEC

Representative

Mike Kingsbury

Mobile

(501) 339-6822

Office

(501) 339-6822

Email

mike@habitatlandcompany.com

Address

418 E Booth

City / State / Zip

Searcy, AR 72143

NOTES			



<u>NOTES</u>	
	_



DISCLAIMERS

Information in this brochure is provided solely for information purposes and does not constitute an offer to sell or advertise real estate outside the states in which broker or agent licensed. The information presented has been obtained from sources deemed to be reliable, but is not guaranteed or warranted by the agent, broker, or the sellers of these properties. This offering is subject to errors, omissions, prior sale, price change, correction or withdrawal from the market without notice. All references to age, square footage, income, expenses, acreage, carrying capacity, and land classification, etc. are approximate. Prospective buyers are chargeable with and expected to conduct their own independent investigation of the information and the property and to rely only on those results. Sellers reserve the right to accept or reject any and all offers without liability to any buyer or cooperating broker.

Maps are provided for illustration purposes only, the accuracy is not warranted. Parcels on interactive maps are not adjusted to match aerial backgrounds. This information is for reference purposes only and is not a legal document. Data maps contain errors. The seller and seller's agent are making known to all potential buyers that there may be variations between the location of the existing fence lines and the legal description of the deeded property. Seller and seller's agent make no warranties with regard to the location of the fence lines in relationship to the deeded property lines, nor does the Seller make any warranties or representations with regard to the specific acreage contained within the fenced property lines. Seller is selling the property in an "as is" condition, which includes the location of the fences as they exist. Boundaries shown on the accompanying maps are approximate, based on county parcel data. The maps are not to scale. The accuracy of the maps is not guaranteed. Prospective buyers are encouraged to verify fence lines, deeded property lines and acreages using a licensed surveyor at their own expense.



Habitat Land Company 418 E. Booth Rd Searcy, AR 72143 (870) 830-5263 https://www.habitatlandcompany.com/

