Kent 5.78-Acre Residential Property 23730 178th Place SE Kent, WA 98042 \$1,279,000 5.700± Acres King County









Kent 5.78-Acre Residential Property Kent, WA / King County

SUMMARY

Address

23730 178th Place SE

City, State Zip

Kent, WA 98042

County

King County

Турє

Residential Property, Commercial

Latitude / Longitude

47.389447 / -122.103415

Taxes (Annually)

7287

Dwelling Square Feet

1400

Bedrooms / Bathrooms

3 / 1.5

Acreage

5.700

Price

\$1,279,000

Property Website

https://kwland.com/property/kent-5-78-acre-residential-property-king-washington/59000/









PROPERTY DESCRIPTION

Kent-5 Acres, with two single-story homes + three garages/shops 30x50 (two), 20x20 that are perfectly set up for your current or expanding business. Sits back from the road offering privacy and seclusion. Living on your property & having your business or hobby on the same location - it doesn't get any better than this! One garage has an office, laundry, and bathroom. Primary home is 1400 sq ft. Detached ADU is 1344 sq ft. Lots of extra level land with room for RV, boats, and anything else your lifestyle or business requires; fenced and private. A unique property like this is finally available. Close to Covington, Kent, Maple Valley, shopping, schools, & major highways. Value is in the land and its improvements. Small pond & grove of trees.



Kent 5.78-Acre Residential Property Kent, WA / King County







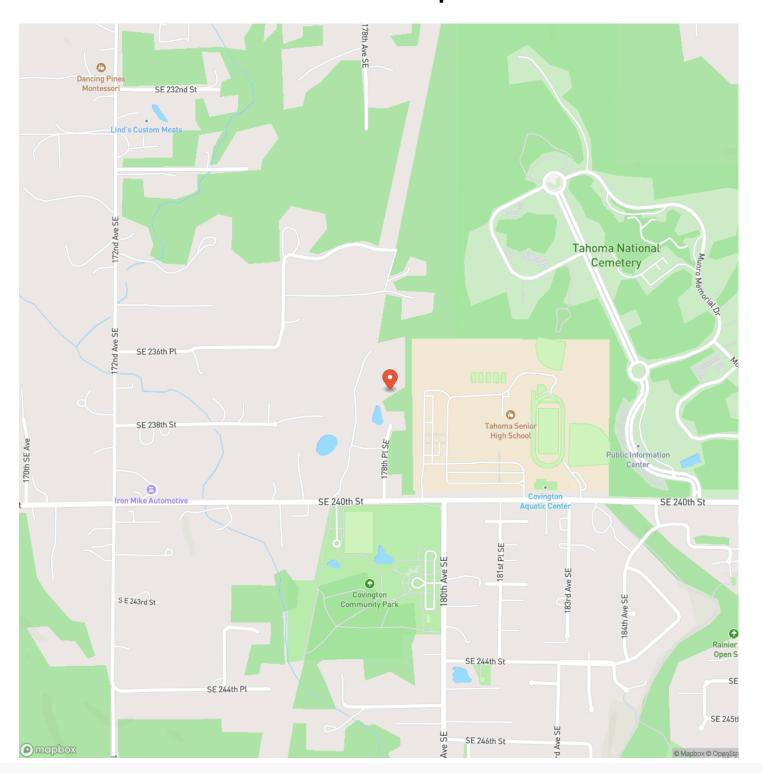






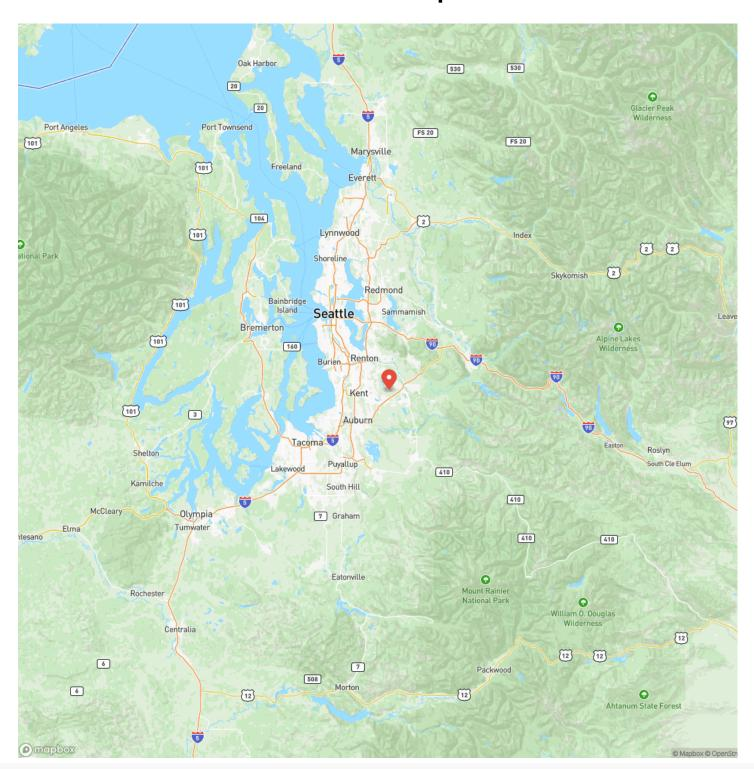


Locator Map





Locator Map






Satellite Map





Kent 5.78-Acre Residential Property Kent, WA / King County

LISTING REPRESENTATIVE For more information contact:



Representative

David Knight

Mobile

(253) 631-9545

Office

(253) 220-8371

Email

davidlandman@kw.com

Address

15215 SE 272nd Street

City / State / Zip

Kent, WA 98042

<u>NOTES</u>			



<u>NOTES</u>	



DISCLAIMERS

Information in this brochure is provided solely for information purposes and does not constitute an offer to sell or advertise real estate outside the states in which broker or agent licensed. The information presented has been obtained from sources deemed to be reliable, but is not guaranteed or warranted by the agent, broker, or the sellers of these properties. This offering is subject to errors, omissions, prior sale, price change, correction or withdrawal from the market without notice. All references to age, square footage, income, expenses, acreage, carrying capacity, and land classification, etc. are approximate. Prospective buyers are chargeable with and expected to conduct their own independent investigation of the information and the property and to rely only on those results. Sellers reserve the right to accept or reject any and all offers without liability to any buyer or cooperating broker.

Maps are provided for illustration purposes only, the accuracy is not warranted. Parcels on interactive maps are not adjusted to match aerial backgrounds. This information is for reference purposes only and is not a legal document. Data maps contain errors. The seller and seller's agent are making known to all potential buyers that there may be variations between the location of the existing fence lines and the legal description of the deeded property. Seller and seller's agent make no warranties with regard to the location of the fence lines in relationship to the deeded property lines, nor does the Seller make any warranties or representations with regard to the specific acreage contained within the fenced property lines. Seller is selling the property in an "as is" condition, which includes the location of the fences as they exist. Boundaries shown on the accompanying maps are approximate, based on county parcel data. The maps are not to scale. The accuracy of the maps is not guaranteed. Prospective buyers are encouraged to verify fence lines, deeded property lines and acreages using a licensed surveyor at their own expense.



Keller Williams Mountains to Sound Realty 15215 SE 272nd Street Kent, WA 98042 (253) 220-8371

